Corporate Presentation





American States
Water Company

Robert J. Sprowls – President & CEO

Eva G. Tang – SVP Finance & CFO

January 2021

NYSE: AWR

Forward-Looking Statement



Certain matters discussed in this presentation are forward-looking statements intended to qualify for the "safe harbor" from liability established by the Private Securities Litigation Reform Act of 1995. These forwardlooking statements can generally be identified as such because the context of the statement will include words such as the Company "believes," "anticipates," "expects" or words of similar import. Similarly, statements that describe the Company's future plans, objectives, estimates or goals are also forward-looking statements that are subject to risks and uncertainties that could cause actual results to differ materially from those expressed or implied in the statements.

Corporate Profile



AWR is a low volatility utility with a secure and growing dividend, operating in a constructive regulatory environment in California, along with a growing unregulated contracted services business serving military bases under 50-year contracts.

- ☐ Listed on the NYSE: AWR
- AWR debt rating → A+ Stable
- GSWC debt ratings → A+ Stable/A2 Stable
- As of January 7, 2021:
 - ~36.9 million common shares outstanding
 - Institutional Ownership → ~76%⁽¹⁾
 - 52-week low/high \rightarrow \$65.11/\$96.64⁽¹⁾
 - Average daily volume → ~127,200 shares (3 months)⁽¹⁾
 - Market capitalization → ~\$3.0 billion⁽¹⁾
 - Dividend yield \rightarrow 1.64%⁽¹⁾



⁽¹⁾ Source: Yahoo! Finance

Company Organizational Structure



American States Water Company (AWR)

Investor-owned public utility holding co. 100% owner of all its subsidiaries

Golden State Water Company (GSWC)

Regulated water utility services: 261,500 customer connections in California

Bear Valley Electric Service, Inc. (BVESI)

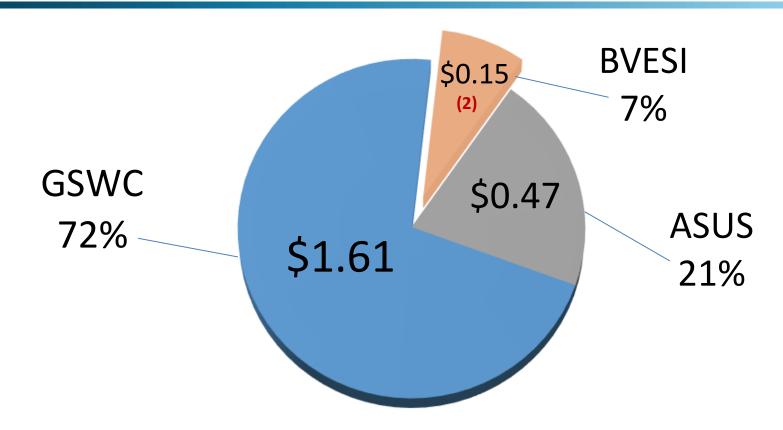
Regulated electric utility services: 24,500 customer connections in California

American States Utility Services, Inc. (ASUS)

Contracted Services for water and wastewater systems. Serves 11 military bases under 50-year contracts

2019 Adjusted Earnings per Share (1) by Subsidiary



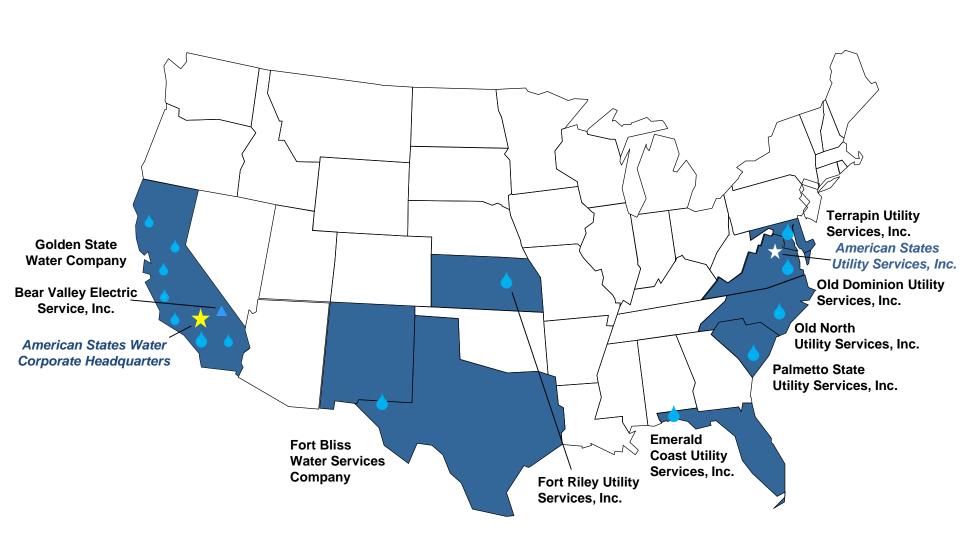


Diluted earnings per share as reported for 2019 were \$2.28 per share. The chart above,

- (1) does not include \$0.01 per share (less than 1%) related to AWR (parent), and
- (2) excludes \$0.04 per share related to the retroactive impact to the full year 2018 of the electric general rate case approved by the CPUC in August 2019.

AWR Service Area Map





Regulated Utilities Service Area Map





Corporate Structure: Regulated Utilities



- ☐ The Company's regulated utilities (GSWC and BVESI):
 - Represented 76% and 79% of AWR revenues and net income, respectively, in 2019
 - ✓ The regulated water utility under GSWC represented 68% and 71%, respectively, in 2019
 - GSWC and BVESI have a stable customer base, with about 90% of revenues derived from residential and commercial customers
- ☐ GSWC & BVESI are separately regulated by the California Public Utilities Commission (CPUC)
 - Revenue Requirement includes:
 - Dollar for dollar recovery of projected operating expenses, plus
 - ✓ Rate of return on rate base (including projected CapEx)
 - GSWC and BVESI recover their capital investment from customers over the life of the asset through annual depreciation and a return on its undepreciated capital assets

Corporate Structure: ASUS



- ASUS, the company's contracted services subsidiary was established in 1998 and provides the company with:
 - A relatively low risk, growth investment
 - ✓ Allows AWR to capitalize on its competencies in operating water systems and in offering related services
 - Opportunities to improve companywide returns
 - A vehicle to diversify risk
 - ✓ By investing in high-growth states, similar to the way an investment manager diversifies risk by owning several different securities
 - A contributor to funding AWR's dividend to shareholders and covering the cost of being a publicly-traded company

Corporate Structure: ASUS



- ASUS provides operations, maintenance and construction management services for water distribution and wastewater collection and treatment facilities at eleven military bases in eight states under 50-year privatization contracts with the U.S. government:
 - Fort Bliss in El Paso, Texas (parts in New Mexico)
 - Joint Base Andrews in Maryland
 - Fort Lee in Virginia (wastewater only)
 - Joint Expeditionary Base Little Creek Fort Story and Joint Base Langley Eustis in Virginia
 - Fort Jackson in Columbia, South Carolina
 - Fort Bragg, Pope Army Airfield, and Camp Mackall in Fayetteville, North Carolina
 - Eglin Air Force Base in Florida
 - Fort Riley in Kansas
- Numerous military bases still to be privatized; active bids are currently in process. Significant water and wastewater contracts to be awarded over the next 5 years.

Corporate Structure: ASUS



- ☐ Under each of the 50-year contracts with the U.S. government, ASUS has the following revenue streams:
 - O&M Revenues for operating and maintaining the systems
 - ✓ A fixed amount each month included under the 50-year contracts, subject to annual economic price adjustments (EPAs)
 - Construction Revenues for:
 - ✓ Renewal and Replacement of existing capital assets included under the 50-year contracts, subject to annual EPAs
 - ✓ Other Capital Upgrades are additional projects (including improvements and expansion to the existing water and wastewater infrastructure) that in many cases are outside the scope of the 50-year contracts and are granted through contract modifications
- □ Filings for EPAs and requests for equitable adjustment provide ASUS with additional revenues and margin

Prime Investment Considerations



Strong dividend track record

- Increased the dividend in 2020 by 9.8% achieving a 10-Year CAGR of 9.4% from 2010 2020
- Increased dividends to shareholders each calendar year for 66 consecutive years
- Paid dividends to shareholders every year since 1931
- Targeting a compound annual growth rate of more than 7% over the long term. Given AWR's
 earnings growth prospects, there is room to grow the dividend

■ Growth potential in earnings

- 2019 Adjusted Diluted EPS of \$2.24 per share with a 10-Year CAGR of 10.7% from 2009 2019
- Planned CapEx at **3.5-4.0 X** Depreciation increases rate base at the regulated utility businesses
- Significant recent success and growth prospects for the military base privatization business

□ Favorable regulatory environment in California

- Forward-looking (future) test years limit regulatory lag
- Recovery of / Return on Rate Base through the regulatory process
- Decouple revenue from sales to provide consistent returns through a Water Revenue Adjustment Mechanism (WRAM) that currently remains in effect (see slide 19) and a Base Revenue Requirement Mechanism (BRRAM)

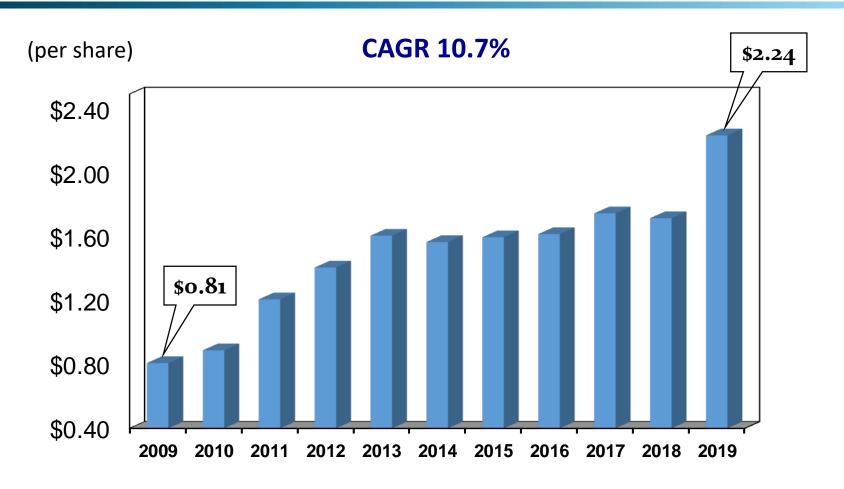
Prime Investment Considerations



 Well-positioned for privatization and consolidation opportunities Highly fragmented industry; few publicly-traded players; high barriers to entry
Aggressive posture toward recovery of operating costs and CapEx
Stable utility customer base
Seasoned and committed management team and Board
Significant gender diversity at the Board and senior management level • Five of AWR's eight independent directors are women
Strong balance sheet: "A+/A2" ratings – some of the highest in the industry
Valuable water rights portfolio: AWR owns ~72,400 acre-feet of adjudicated groundwater rights and a significant number of unadjudicated groundwater rights. In addition, AWR owns ~11,300 acre-feet of surface water rights

Adjusted⁽¹⁾ Diluted EPS from Operations

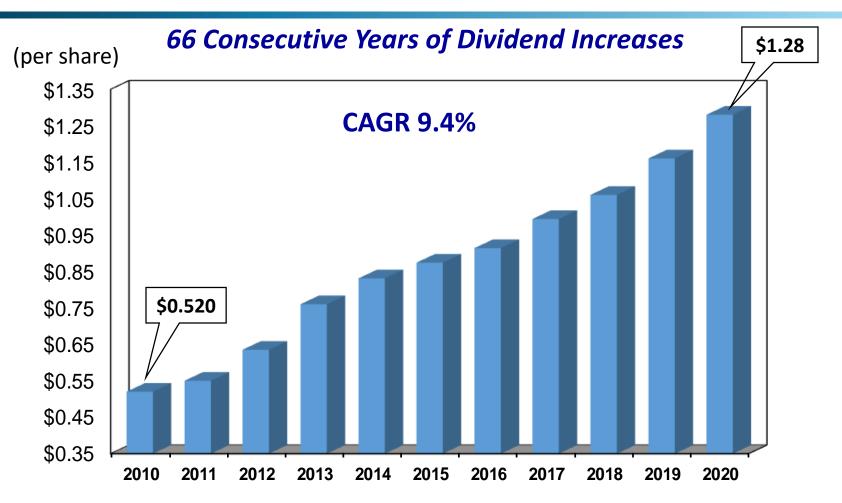




(1) 2017 **excludes** \$0.13 per share gain on the sale of GSWC's Ojai water system, and 2019 **excludes** \$0.04 per share for the retroactive impact of the electric GRC related to 2018.

Dividend Growth

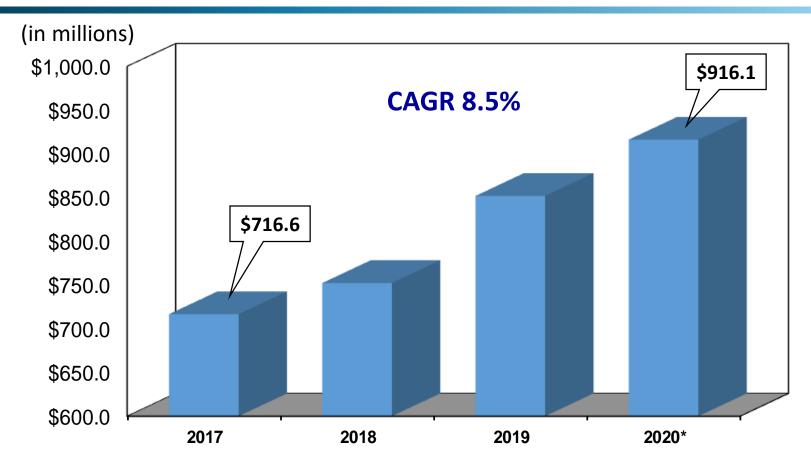




On July 28, 2020, the Board of Directors approved a 9.8% increase in the quarterly dividend Targeting a dividend growth rate of more than 7% over the long term

Adopted Average Water Rate Base





^{*}Does not include \$20.4 million in advice letter projects

Note: The water segment saw record high levels of capital spend in 2018 and 2019 with over \$230 million in infrastructure investment, resulting in a 2-year compound annual growth rate in actual rate base of over 10%. GSWC has requested \$450.6 million of capital expenditures for the new three-year rate cycle and another \$11.4 million of advice letter projects in its GRC filing on July 15, 2020.

AWR Recent Accomplishments & Initiatives



- □ July 2020: A 9.8% increase in the third quarter cash dividend, resulting in an increase in the annual dividend from \$1.22 per share to \$1.34 per share. This is in addition to a 10.9% increase in 2019, 7.8% in 2018, 5.4% in 2017, and 8% in 2016.
- July 2020: Effective July 1, 2020, completed a reorganization plan that transferred GSWC's electric division to Bear Valley Electric Service, Inc., a separate legal entity and wholly owned subsidiary of AWR.
- July 2020: AWR has a revolving credit facility expiring in May 2023, which had been previously amended to temporarily increase the borrowing capacity up to \$260 million. Effective July 15, 2020, AWR reduced the aggregate borrowing capacity back down to \$200 million following the issuance of long-term debt by GSWC.

AWR Recent Accomplishments & Initiatives



- ☐ June 2020: S&P affirmed an A+ credit rating with a stable outlook on both AWR and GSWC.
- **February 2020:** For nine consecutive years, the "2020 Women on Boards" organization, a national campaign targeting gender diversity at the corporate leadership level, has recognized American States Water for its commitment to diversity (five of AWR's eight independent directors are women, including the Chairman of the Board).

GSWC Recent Accomplishments & Initiatives



January 2021: GSWC's next cost of capital application is scheduled to be filed by May 1, 2021 for the years 2022 - 2024. However, GSWC along with the three other large Class A water utilities filed a joint request with the CPUC on January 5, 2021 to postpone the cost of capital applications by another year. Last year the utilities sought a one-year deferral of the May 2020 cost of capital applications, which was approved in March 2020. Similar to that deferral, this year's joint request asked that the utilities keep the cost of capital parameters as authorized in 2018 (listed below) in effect through 2022, and file new cost of capital applications by May 1, 2022 to set the cost of debt, return on equity and capital structure starting January 1, 2023.

In 2018, the CPUC issued a final decision in the cost of capital proceeding for GSWC and three other water utilities for the years 2018 – 2020. Among other things, the final decision adopted for GSWC:

- An ROE of 8.90%
- A capital structure with 57% equity / 43% debt
- A return on rate base (RORB) of 7.91%

GSWC Recent Accomplishments & Initiatives



- August 2020: The CPUC issued a decision, which addressed various issues including eliminating the continued use of the WRAM and MCBA by investor-owned water utilities (IOWUs) in California beginning with general rate case (GRC) applications filed after the effective date (August 27, 2020). The final decision,
 - provides the option for IOWUs to propose a limited price adjustment mechanism referred to as the Monterey-Style WRAM, and an incremental supply cost balancing account in its next GRC,
 - will not have any impact on GSWC's WRAM & MCBA balances during the current GRC cycle, which covers the years 2019 - 2021, and
 - supports GSWC's position that it does not apply to its GRC application filed in July 2020, which sets rates for 2022 - 2024. However, at this time, we cannot predict the potential impact, if any, on this pending GRC.

On October 5, 2020, GSWC filed an application for rehearing on this matter.

GSWC Recent Accomplishments & Initiatives



- July 2020: GSWC filed a general rate case application, which will determine new water rates for the years 2022 2024. Among other things, GSWC requested capital budgets of ~\$450.6 million for the 3-year rate cycle, and another \$11.4 million of capital projects to be filed for revenue recovery when completed. A decision is scheduled for the fourth quarter of 2021 with new rates to become effective January 1, 2022.
- July 2020: GSWC completed the issuance of unsecured private placement notes totaling \$160 million. Because of its strong credit rating, GSWC was able to obtain favorable terms including historically low coupon rates of 2.17% (10-year) and 2.90% (20-year). GSWC used the proceeds from the notes to pay down the majority of its intercompany borrowings from AWR.
- May 2020: The CPUC approved GSWC's finance application requesting authority to issue additional long-term debt and equity securities not to exceed \$465 million to support its water operations.

GSWC Recent Accomplishments & Initiatives .



- May 2019: The CPUC issued a final decision in the water general rate case, which sets new rates for the years 2019 2021. The final decision approves a settlement agreement in its entirety entered into by GSWC and the CPUC's Public Advocates Office. Among other things, the final decision:
 - Authorizes GSWC to invest approximately \$334.5 million in capital infrastructure over the three-year rate cycle
 - Increased the water gross margin by \$7.1 million in 2019 compared to 2018 adopted, which reflects a lower adopted depreciation expense of \$7.0 million and tax refunds of \$2.2 million due to tax reform (without these decreases, margin increases by \$16.3 million)
 - Allows for additional water gross margin increases in 2020 and 2021:
 - ✓ An additional increase of \$10.4 million in water gross margin was approved by the CPUC and the rate increases were effective January 1, 2020.
 - ✓ An additional increase of \$11.1 million in water gross margin was approved by the CPUC and the rate increases were effective January 1, 2021. The 2021 increases reflect updates to the inflationary index values.

BVESI Recent Accomplishments & Initiatives



- July 2020: Effective July 1, 2020, began operating as a stand alone and wholly owned subsidiary of AWR, and established a separate 3-year, \$35 million revolving credit facility not guarantied by AWR that will support the electric business' operations and capital expenditures. BVESI can request an increase in the facility by an additional \$15 million.
- **February 2020:** The electric division under GSWC received its initial safety certification from the CPUC, which under new California legislation improves electric utilities' ability to recover wildfire costs. In August 2020, the CPUC approved the transfer of the safety certification to the new subsidiary, BVESI.
- **December 2019:** The CPUC issued a final decision approving, among other things, the reorganization plan and BVESI's authority to issue long-term financing not to exceed \$75 million.
- June 2019: The CPUC approved BVESI's first Wildfire Mitigation Plan, which among other things, approves capital projects and programs dedicated to improving system safety and reliability specifically aimed at reducing the possibility of wildfires.

BVESI Recent Accomplishments & Initiatives



- August 2019: The CPUC issued a final decision in GSWC's electric general rate case, which set new rates effective January 1, 2018. The final decision approves a settlement agreement in its entirety entered into by GSWC and the CPUC's Public Advocates Office. Among other things, the final decision:
 - Extends the rate cycle by one year (new rates are effective for 2018 2022),
 - Increases the electric gross margin for 2018 by approximately \$2.3 million compared to the 2017 adopted electric gross margin, adjusted for tax reform,
 - Authorizes BVES to construct all the capital projects requested in its application, which are dedicated to improving system safety and reliability and total approximately \$44 million over the 5-year rate cycle, and
 - Increases the adopted electric gross margin by \$1.2 million for each of the years 2019 and 2020, by \$1.1 million in 2021, and by \$1.0 million in 2022 (the rate increases for 2019 2022 are not subject to an earnings test).

Because the new rates were retroactive to January 1, 2018, the cumulative impact from the rate changes for the full year 2018 was recorded in 2019, which resulted in an increase to net earnings of \$0.04 per share.

ASUS Recent Accomplishments & Initiatives



- ☐ July 2020: Stuart Harrison was hired as the new Senior Vice President of ASUS. Stuart's experience and background includes:
 - Proven business development track record working with the Department of Defense (DOD)
 - Senior Vice President Infrastructure and Engineering at Amentum (formerly AECOM) from 2011-2020
 - Vice President Intelligence Community Programs at Parsons Corporation
 - Held various positions in the U.S. Army spanning 25 years
 - Education includes Master of Arts from U.S. Naval War College, Master of Science in Environmental Engineering from Pennsylvania State University and West Point graduate
- July 2018: ASUS assumed the operations of the water distribution and wastewater collection and treatment facilities at Fort Riley in Kansas after completing a transition period and a detailed joint inventory study. The value of the 50-year contract is \$681 million, subject to annual economic price adjustments.
- ☐ Actively pursue new military base privatizations for the DOD.

ASUS Recent Accomplishments & Initiatives



- ASUS continues to pursue new construction work on the military bases it serves:
 - During the nine months ended September 30, 2020, ASUS has been awarded approximately \$13.7 million in new construction projects, some of which have been or are expected to be completed during 2020, and the remainder in 2021.
 - In 2019, 2018, 2017 and 2016, ASUS was awarded \$23 million, \$24.0 million, \$20.2 million and \$24.0 million, respectively
- ☐ Update on Economic Price Adjustments (EPAs) with the U.S. government for operating and maintaining the water and wastewater systems at the various military bases.
 - Pricing on all ASUS 50-year contracts with the U.S. government is current
 - All the contracts have successfully been converted to annual EPAs

- Deliver outstanding customer service
- Focus on operational efficiency to minimize costs to customers and determine additional ways to generate efficiencies through new technology implementation and process improvement
- Make prudent capital additions that enhance shareholder and customer value on a timely basis within approved rates:
 - In 2019, the Regulated Utilities invested \$136.2 million in company-funded capital. They expect to spend \$105 \$120 million in 2020.
 - Adopted Average Water Rate Base at GSWC grows at a 3-Year CAGR of 8.5% from 2017 through 2020.
- Earn the authorized return on equity and return on rate base

Regulated Utilities (GSWC & BVESI) Strategy American States

Receive timely recovery of costs Maintain good working relationship with state regulatory commission Be proactive in managing resources and influencing policy Expand customer base through organic growth and acquisitions Employ management systems to conserve water and energy resources (see our Corporate Social Responsibility Report available at **www.aswater.com**) Maintain a strong water supply portfolio

Purchase goods and services from diverse vendors

Contracted Services (ASUS) Strategy



- Increase net income at the military bases currently served through:
 - Efficient operations
 - Requests for equitable adjustments
 - Economic price adjustments
- Increase the size and scope of our contracted services operations:
 - Further develop service opportunities on current military bases
 - Actively pursue numerous military bases still to be privatized; active bids are currently in process
- Earn higher returns on investment than the allowed returns for regulated utilities
- Deliver outstanding customer service

Water Supply Sources



- GSWC meets its customers' water demand on average with:
 - ~55% from GSWC's own groundwater sources
 - ✓ GSWC has a significant portfolio of adjudicated water rights
 - ~40% purchased principally from the Metropolitan Water District (MWD) and its member agencies, imported from:
 - √ California State Water Project
 - √ Colorado River
 - ~5% from surface water under contracts with the United States
 Bureau of Reclamation and the Sacramento Municipal Utility
 District

Environmental Strength



Customer water usage at GSWC decreased ~34% since 2007, while the
number of customers has increased.
GSWC's capital improvement program has totaled \$580.5 million in the last five years (2015-2019), improving water and electric reliability and reducing water loss throughout our systems.
The number of water leaks in GSWC's water utility systems has declined by nearly 40% over the last four years.
In 2020, BVESI's renewable power will represent 33% of total electric supply purchases. California's Renewable Portfolio Standards requirements continue to escalate, reaching 50% by 2026 and 100% carbon free by 2045.
Our Environmental Guidelines commit to protecting the environment, ensuring the health and safety of our employees, our customers, and the diverse communities where we operate.
California, home to our regulated utilities, is one of the leading states in the nation in setting environmentally-sensitive policies.

Social Strength



Providing safe, reliable water, electricity and wastewater services to over one million customers every day including homes, commercial and industrial businesses, and military bases. ☐ Community service — giving back to our local communities and military programs. Our employees contributed 5,300 volunteer hours to various community events and activities in 2019. Doing business with a broad group of vendors - our regulated utilities spend with diverse suppliers was 29.4% in 2019, a four-fold increase since 2003. At ASUS, 85.8% of subcontract work was awarded to small businesses (2019). ☐ Diversity focus - Our workforce is representative of the workforce in the regions we serve in terms of ethnic diversity.

Governance Strength



■ 8 of 9 board members are independent, including the Chairman □ 5 of 8 (62.5%) independent board members are female □ 7 of 12 (58.3%) board members and senior officers are female ☐ 75% of the CEO's long-term equity awards are performance-based ☐ The Company maintains a clawback policy for its performance-based executive compensation ☐ No poison pill ☐ The Nominating and Governance Committee of the Board of Directors provides Sustainability oversight at the Board level. The CSR report and the issues and disclosures contained within, is

reviewed by this committee every two years.

In Summary



We will continue to:

Focus on growing the regulated utility businesses through necessary infrastructure replacement and water customer acquisition Improve efficiency of current operations at all business segments Pursue rate case and other regulatory filings timely Grow the contracted services business through additional military base privatizations and by developing significant opportunities for new construction work on the bases we currently serve Meet the needs of our customers and investors Be a leader in the industry by sticking to what we do best

Providing value for investors and quality service to the customer









http://www.aswater.com